
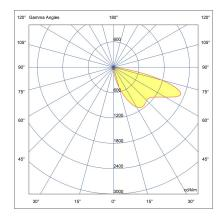
DOGO Forward

LW6048.575-US-SLFW-350-822-ONOFF



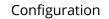








[SLFW] Special linear, Forward throw



Light distribution	[SLFW] 111x53°
Delivered lumens flux	805 lm
Rated input power	10 W
Color temperature	2200 K CRI 80
Luminaire efficacy	80 lm/W
Lamp	4 LED
BUG rating	B0-U0-G0
Lifetime L90 (hour)	>42,000
Lifetime L80 (hour)	>42,000

Options

dimensions

Technical information

Mounting	Surface or wall mountable
Housing	Corrosion resistant, marine grade aluminum
Ū	housing
Finishing	Chromate conversion pretreatment followed by
	electrostatic powder coating
Fasteners	Stainless steel (AISI 304 / EN 1.4301 grade)
Gasket	Silicone
Lens / Reflector	High reflectance aluminium coating,
	multifaceted micro reflector
Glass / Diffusor	Tempered safety glass
Impact protection	IK08
Ingress protection	IP65
Input voltage	120-277V 50/60Hz
Insulation class	Class I
Weight	2.5 lbs
LED module	High power LEDs on metal-core PCB
Driver	Internal LED driver
Driver surge	3/3 kV
protection	
Power factor	> 0.90
Through wiring	Single power cord entry
Operating	-4050°C
temperature	
Power cord	8" of flexible power cord
Packing box	4 21/64"*7 7/8"*2 3/4"

HEPER USA LLC W227 N546 Westmound Drive Waukesha, 53186 Wisconsin, United States +1 312 910 9740 infoUS@hepergroup.com We reserve the right to change specifications without prior written notice. Edition: 12.05.2024. For current version visit heperlighting.com. All flux (\pm %7 tolerance) and power values (\pm %10 tolerance) are derived following appropriate IES, CIE, and applicable standards.



Accessories (To be ordered separately)

Mounting accessories



DALI driver within an IP67 box for DOGO

007502840

HEPER USA LLC W227 N546 Westmound Drive Waukesha, 53186 Wisconsin, United States +1 312 910 9740 infoUS@hepergroup.com We reserve the right to change specifications without prior written notice. Edition: 12.05.2024. For current version visit heperlighting.com. All flux (\pm %7 tolerance) and power values (\pm %10 tolerance) are derived following appropriate IES, CIE, and applicable standards.

Project na	me				Туре	Quantity	
Date			Note				
LW6048	.575-US-S	5LFW-350	-822-ON	DFF			

Light distribution	Rated input power	Color temperature	Control	Product colors
[SLFW] Special linear, Forward throw -	[350] 10 W	[822] 2200 K CRI 80	[ONOFF] On/Off	[HM1] Black
111x53°	[700] 20 W	[827] 2700 K CRI 80		[HM2] Dark gray
		[830] 3000 K CRI 80		[HM3] Anthracite gray
		[740] 4000 K CRI 70		[HM4] Light gray
		[840] 4000 K CRI 80		[HM5] White
				[HM6] Bronze
				[CC] Custom color (Pleas specify RAL code)
Extras	Accessories (To be ordered separately)			
Mounting options	Mounting	_		
[ESMA] Extra surface mounting adaptor for a flat wall	accessories [007502840] DALI driver within an IP67 box for DOGO			
Luminaire body options				
[DPC] Double powder coating				