
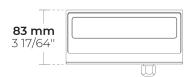
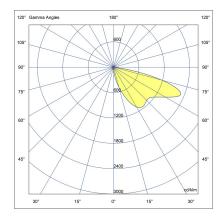
DOGO Forward

LW6048.575-EN-SLFW-700-827-ONOFF











[SLFW] Special linear, Forward throw

Configuration

Light distribution [SLFW] 111x53° Delivered lumens flux 1925 lm Rated input power 20 W **Color temperature** 2700 K CRI 80 96 lm/W **Luminaire efficacy** Lamp 4 I FD **BUG** rating B0-U0-G1 >42,000 Lifetime L90 (hour) >42,000 Lifetime L80 (hour)

Options

Technical information

Mounting Surface or wall mountable Corrosion resistant, marine grade aluminum Housing

housing

Finishing Chromate conversion pretreatment followed by

electrostatic powder coating

Fasteners Stainless steel (AISI 304 / EN 1.4301 grade) Gasket Silicone Lens / Reflector High reflectance aluminium coating,

multifaceted micro reflector

Glass / Diffusor Tempered safety glass IK08 Impact protection Ingress protection IP65 Input voltage

220-240V 50/60Hz

Insulation class Class I

1.1 kg

LED module High power LEDs on metal-core PCB Driver Internal LED driver

Driver surge 1/1 kV

protection

Weight

Power factor > 0.90 Through wiring Single power cord entry Operating -40...50°C

temperature

Power cord 8" of flexible power cord 11*20*7 cm Packing box

dimensions

Accessories (To be ordered separately)

Mounting accessories



DALI driver within an IP67 box for DOGO

007502840

Project name					Туре	Quantity	
Date			Note				

LW6048.575-EN-SLFW-700-827-ONOFF-__--_--

<u> </u>								
Light distribution	Rated input power	Color temperature	Control	Product colors				
[SLFW] Special linear,	[700] 20 W	[827] 2700 K CRI 80	[ONOFF] On/Off	[HM1] Black				
Forward throw - 111x53°	[350] 10 W	[822] 2200 K CRI 80		[HM2] Dark gray				
		[830] 3000 K CRI 80		[HM3] Anthracite gray				
		[740] 4000 K CRI 70		[HM4] Light gray				
		[840] 4000 K CRI 80		[HM5] White				
				[HM6] Bronze				
				[CC] Custom color (Plea specify RAL code)				
Extras	Accessories (To be ordered separately)							
Mounting options	Mounting							
[ESMA] Extra surface mounting adaptor for a flat wall	[007502840] DALI driver within an IP67 box for DOGO							
Consult the factory	-							
[UNI] 120-277V 50/60Hz								
Luminaire body options								
[DPC] Double powder								

coating