
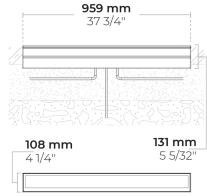
ZETA 12 Dyno

LR9012.584-US-WW-350-840-SS









[WW] Wall-wash

Configuration

Light distribution	[WW] 45x85°
Delivered lumens flux	2649 lm
Rated input power	30 W
Color temperature	4000 K CRI 80
Luminaire efficacy	88 lm/W
Lamp	12 LED
Color Deviation	3 SDCM
Lifetime L90 (hour)	>42,000
Lifetime L80 (hour)	>42,000

Options

Power cord

Technical information

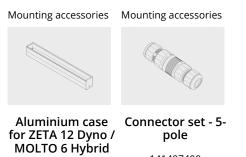
Mounting	Ground recessed mountable
Housing	Corrosion resistant stainless steel housing (AISI
5	316L / EN 1.4571 grade)
Fasteners	Stainless steel (AISI 304 / EN 1.4301 grade)
Gasket	Silicone
Lens / Reflector	High reflectance aluminium coating,
	multifaceted micro reflector
Glass / Diffusor	Tempered safety glass
Impact protection	IK08
Ingress protection	IP67
U	120-277V 50/60Hz
Input voltage	
Insulation class	Class I
Weight	17.3 lbs
LED module	High power LEDs on metal-core PCB
Driver	Internal LED driver
Driver surge	4/4 kV
protection	
Power factor	> 0.97
Through wiring	Single power cord entry
Operating	-4050°C
temperature	

12" of rubber-sheated power cord

HEPER USA LLC W227 N546 Westmound Drive Waukesha, 53186 Wisconsin, United States +1 312 910 9740 infoUS@hepergroup.com We reserve the right to change specifications without prior written notice. Edition: 17.05.2024. For current version visit heperlighting.com. All flux (\pm %7 tolerance) and power values (\pm %10 tolerance) are derived following appropriate IES, CIE, and applicable standards.

Accessories (Included)

Accessories (To be ordered separately)



007500402

141407400

Mounting accessories



Case removing vacuum

160404012

HEPER USA LLC W227 N546 Westmound Drive Waukesha, 53186 Wisconsin, United States +1 312 910 9740 infoUS@hepergroup.com

We reserve the right to change specifications without prior written notice. Edition: 17.05.2024. For current version visit heperlighting.com. All flux (±%7 tolerance) and power values (±%10 tolerance) are derived following appropriate IES, CIE, and applicable standards.

Project na	me			Туре	Quantity	
Date			Note			
LR9012.	584-US-W	/W-350-8	40- <u>-</u> -SS			

Light distribution	Rated input power	Color temperature	Control	Product colors
[WW] Wall-wash - 45x85°	[350] 30 W	[840] 4000 K CRI 80	[ONOFF] On/Off	[SS] Stainless steel
		[827] 2700 K CRI 80	[0-10V] 0-10V	
		[830] 3000 K CRI 80		
		[740] 4000 K CRI 70		
Accessories (<i>Included</i>)	Accessories (<i>To be</i> ordered separately)			
Mounting accessories	Mounting accessories			
[007500402] Aluminium case for ZETA 12 Dyno / MOLTO 6 Hybrid	[160404012] Case removing vacuum			
[141407400] Connector set - 5-pole				