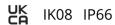
DOMINI AFX MIDI 1 Module Co



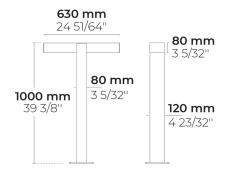


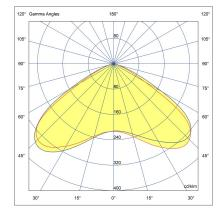




LB6047.872-EN-T5-350-827-ONOFF-EN-C1









[T5]Type V, Symmetric

Variant

Light distribution [T5] 115° **Delivered lumens flux** 2070 lm 20 W Rated input power **Colour temperature** 2700 K CRI 80 **Luminaire efficacy** 114 lm/W 16 LED Lamp **MacAdam Ellipse** 3 SDCM **BUG** rating B1-U0-G0 Lifetime L90B50 (hour) >102,000 Lifetime L80B50 (hour) >102,000

Options

Technical information

reemmean morn	10.011
Mounting	Surface mountable
Housing	Corrosion resistant, extruded, marine grade
	aluminum housing
Finishing	Chromate conversion pretreatment followed by
	electrostatic powder coating
Fasteners	Stainless steel (AISI 304 / EN 1.4301 grade)
Gasket	Liquid silicone
Lens / Reflector	PMMA lens with high optical efficiency
Glass / Diffusor	Tempered safety glass
Impact protection	IK08
Ingress protection	IP66
Input voltage	220-240V 50/60Hz
Insulation class	Class I
Weight	7.43 kg
LED module	High power LEDs on metal-core PCB
Driver	Internal LED driver
Driver surge	6/6 kV
protection	
Power factor	> 0.95
Through wiring	Single cable entry
Operating	-4050°C
temperature	
Cable	0.5 m of flexible cable
Notes	3000K CCT or warmer must be selected to be

Başkent OSB 22. Cd. No: 2, Malıköy, Temelli, Sincan, 06909 Ankara, Turkey +90 312 267 54 30 info@hepergroup.com Ahornweg 5a, 58675 Hemer, Germany +49 237 2901 2975 infoEU@hepergroup.com We reserve the right to change specifications without prior written notice. Edition: 19.05.2024. For current version visit heperlighting.com. All flux (±%7 tolerance) and power values (±%10 tolerance) are derived following appropriate IES, CIE, and applicable standards.

DarkSky International certified.

Accessories (To be ordered separately)

Anchorages

Flange covers





90AJ001 90AJ001

C6A2A C6A2A

Project na	me			Туре	Quantity		
Date			Note				

LB6047.872-EN-T5-350-827-ONOFF-EN-C1-__-_-_-

Light distribution	Rated input power	Colour temperature	Control	Product colours
[T5] Type V, Symmetric - 115°	[350] 20 W	[827] 2700 K CRI 80	[ONOFF] On/Off	[HM1] Black
[T1] Type I, Asymmetric, Side throw - 110x45° [T2] Type II, Asymmetric, Side throw - 134x52° [T3] Type III, Asymmetric, Side throw - 131x60° [T4] Type IV, Asymmetric, Forward throw - 114x65°	[500] 27 W [700] 37 W	[830] 3000 K CRI 80 [740] 4000 K CRI 70 [840] 4000 K CRI 80		[HM2] Dark grey [HM3] Anthracite grey [HM4] Light grey [HM5] White [HM6] Bronze [CC] Custom colour (Please specify RAL code)
Height	Extras	Accessories (To be ordered separately)		
[H1] 1m [HC]	Light output	Anchorages	-	
	[BS] Backlight Shield	[90AJ001] 90AJ001		
	Consult the factory	Flange covers	-	
	[UNI] 120-277V 50/60Hz	[C6A2A] C6A2A		
	Luminaire body options			
	[DPC] Double powder coating			