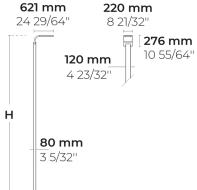
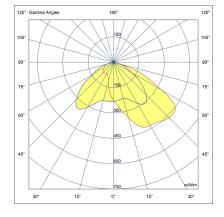
TILA S AFX 2 Module

LL2030.862-US-T4-700-740









Type IV

Configuration

Light distribution [T4] 117x64° Delivered lumens flux 8705 lm Rated input power 67 W **Color temperature** 4000 K CRI 70 Luminaire efficacy 129 lm/W Lamp 32 LED **Color Deviation** 4 SDCM B2-U0-G1 **BUG** rating Lifetime L90 (hour) >102,000 Lifetime L80 (hour) >102,000

Options

Technical information

Mounting Direct pole or side bracket mountable. Tenon: Ø2 1/4" x 4"

Corrosion resistant, marine grade aluminum Housing

housing

Finishing Chromate conversion pretreatment followed by

electrostatic powder coating

Fasteners Stainless steel (AISI 304 / EN 1.4301 grade) Gasket

Liquid silicone

Lens / Reflector PMMA lens with high optical efficiency Glass / Diffusor

Tempered safety glass **IK08**

Impact protection Ingress protection IP66

Input voltage 120-277V 50/60Hz **Insulation class**

Class I

Weight 40.04 lbs (10'), 51.17 lbs (13')

LED module High power LEDs on metal-core PCB

Driver Internal LED driver

Through wiring Single power cord entry -40...50°C

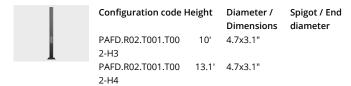
Operating temperature

Power cord 20" of outdoor use rated flexible power cord

Pole detail Poles are supplied with flange plate. Flange cover and anchorage can be ordered separately.

Embedded base is optional

Product specific poles with base plate



| Project name | | | | Туре | Quantity | | |
|--------------|--|--|------|------|----------|--|--|
| Date | | | Note | | | | |

LL2030.862-US-T4-700-740-__--_

| Light distribution | Rated input power | Color temperature | Control | Product colors |
|---|--|--|---------------------------|--|
| [T4] Type IV - 117x64° | [700] 67 W | [740] 4000 K CRI 70 | [ONOFF] On/Off | [HM1] Black |
| [P4] Pedestrian crosswalk distribution - 20x78° [T1] Type I - 111x48° [T2] Type II - 133x48° [T2] Type II - 149x54° [T3] Type III - 143x63° [T5] Type V - 117° | [350] 34 W [500] 48 W | [827] 2700 K CRI 80 [830] 3000 K CRI 80 [840] 4000 K CRI 80 | [0-10V] 0-10V | [HM2] Dark gray [HM3] Anthracite gray [HM4] Light gray [HM5] White [HM6] Bronze [CC] Custom color (Please specify RAL code) |
| Height [H3] 10' [H4] 13.1' [HC] | Extras Luminaire body options [DPC] Double powder coating | | | |