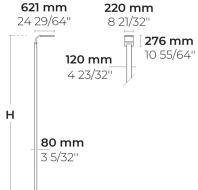
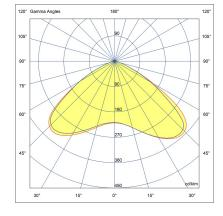
TILA S AFX 2 Module

LL2030.862-EN-T5-500-740-ONOFF









Type V

Configuration

Light distribution [T5] 117° Delivered lumens flux 6920 lm Rated input power 48 W **Color temperature** 4000 K CRI 70 Luminaire efficacy 144 lm/W Lamp 32 LED **Color Deviation** 4 SDCM B2-U0-G0 **BUG** rating Lifetime L90 (hour) >102,000 Lifetime L80 (hour) >102,000

Options

Technical information

Mounting Direct pole or side bracket mountable. Tenon:

Ø2 1/4" x 4"

Housing Corrosion resistant, marine grade aluminum

housing

Finishing Chromate conversion pretreatment followed by

electrostatic powder coating

Fasteners Stainless steel (AISI 304 / EN 1.4301 grade)

Liquid silicone Gasket

Lens / Reflector PMMA lens with high optical efficiency Glass / Diffusor Tempered safety glass

Impact protection **IK08**

Ingress protection IP66

Input voltage 220-240V 50/60Hz

Insulation class Class I Weight 20.02 kg (3 m), 23.26 kg (4 m)

LED module High power LEDs on metal-core PCB

Driver Internal LED driver

Driver surge 10/6 kV

protection **Power factor**

> 0.95 Through wiring Single power cord entry

Operating -40...50°C

temperature

20" of outdoor use rated flexible power cord Power cord

Packing box 40*35*7 cm

dimensions

Poles are supplied with flange plate. Flange Pole detail

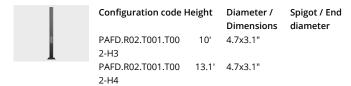
cover and anchorage can be ordered separately.

Embedded base is optional

Notes QUICK SHIP: Some variants will be delivered

faster. Please consult the factory.

Product specific poles with base plate



Project na	me		Туре	Quantity	
Date		Note			

LL2030.862-EN-T5-500-740-ONOFF-__--_--

Light distribution	Rated input power	Color temperature	Control	Product colors
[T5] Type V - 117°	[500] 48 W	[740] 4000 K CRI 70	[ONOFF] On/Off	[HM1] Black
[P4] Pedestrian crosswalk distribution - 20x78° [T1] Type I - 111x48° [T2] Type II - 133x48° [T2] Type II - 149x54° [T3] Type III - 143x63° [T4] Type IV - 117x64°	[350] 34 W [700] 67 W	[827] 2700 K CRI 80 [830] 3000 K CRI 80 [840] 4000 K CRI 80		[HM2] Dark gray [HM3] Anthracite gray [HM4] Light gray [HM5] White [HM6] Bronze [CC] Custom color (Please
Height [H3]	Extras Consult the factory			specify RAL code)
10' [H4]	[UNI] 120-277V 50/60Hz	-		
13.1' [HC]	Luminaire body options			
	[DPC] Double powder coating			