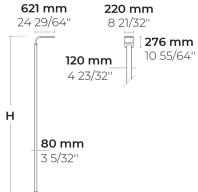
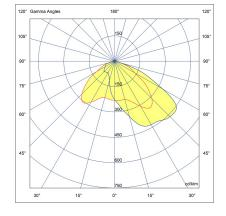
### **TILA S AFX 2 Module**

# **heper**

#### LL2030.862-EN-T4-500-840-ONOFF









Type IV

#### Configuration

**Light distribution** [T4] 117x64° Delivered lumens flux 5605 lm Rated input power 48 W **Color temperature** 4000 K CRI 80 Luminaire efficacy 116 lm/W Lamp 32 LED **Color Deviation** 4 SDCM B1-U0-G1 **BUG** rating Lifetime L90 (hour) >102,000 Lifetime L80 (hour) >102,000

#### Options

Gasket

Glass / Diffusor

#### Technical information

**Mounting** Direct pole or side bracket mountable. Tenon:

Ø2 1/4" x 4"

**Housing** Corrosion resistant, marine grade aluminum

housing

**Finishing** Chromate conversion pretreatment followed by

electrostatic powder coating

**Fasteners** Stainless steel (AISI 304 / EN 1.4301 grade)

Liquid silicone

**Lens / Reflector** PMMA lens with high optical efficiency

Tempered safety glass

Impact protection IK08

Ingress protection IP66

Input voltage 220-240V 50/60Hz

Insulation class Class I

**Weight** 20.02 kg (3 m), 23.26 kg (4 m)

**LED module** High power LEDs on metal-core PCB

**Driver** Internal LED driver

**Driver surge** 10/6 kV

protection

Power factor > 0.95

**Through wiring** Single power cord entry

Operating -40...50°C

temperature

**Power cord** 20" of outdoor use rated flexible power cord

Packing box 40\*35\*7 cm

dimensions

**Pole detail** Poles are supplied with flange plate. Flange

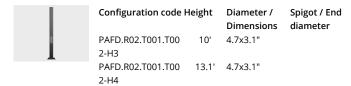
cover and anchorage can be ordered separately.

Embedded base is optional

**Notes** QUICK SHIP: Some variants will be delivered

faster. Please consult the factory.

## Product specific poles with base plate



Project na	me		Туре	Quantity	
Date		Note			

## LL2030.862-EN-T4-500-840-ONOFF-\_\_-\_-\_-

Light distribution	Rated input power	Color temperature	Control	Product colors
<b>[T4]</b> Type IV - 117x64°	[ <b>500</b> ] 48 W	[ <b>840</b> ] 4000 K CRI 80	[ONOFF] On/Off	[HM1] Black
[P4] Pedestrian crosswalk distribution - 20x78°  [T1] Type I - 111x48°  [T2] Type II - 133x48°  [T2] Type II - 149x54°  [T3] Type III - 143x63°  [T5] Type V - 117°	[350] 34 W [700] 67 W	[827] 2700 K CRI 80 [830] 3000 K CRI 80 [740] 4000 K CRI 70		[HM2] Dark gray  [HM3] Anthracite gray  [HM4] Light gray  [HM5] White  [HM6] Bronze  [CC] Custom color (Please
<b>Height</b> [ <b>H3</b> ] 10'	Extras  Consult the factory	_		specify RAL code)
<b>[H4]</b> 13.1'	[UNI] 120-277V 50/60Hz	_		
[HC]	Luminaire body options			
	[DPC] Double powder coating			