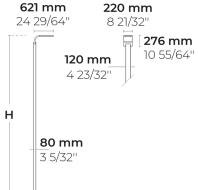
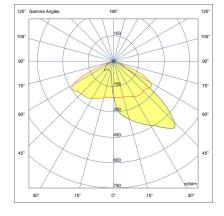
### **TILA S AFX 2 Module**

# heper "

#### LL2030.862-EN-T2-500-740-ONOFF









[T2] Type II

#### Configuration

**Light distribution** [T2] 133x48° Delivered lumens flux 6880 lm Rated input power 48 W **Color temperature** 4000 K CRI 70 Luminaire efficacy 143 lm/W Lamp 32 LED **Color Deviation** 4 SDCM B1-U0-G1 **BUG** rating Lifetime L90 (hour) >102,000 Lifetime L80 (hour) >102,000

#### Options

#### Technical information

**Mounting** Direct pole or side bracket mountable. Tenon:

Ø2 1/4" x 4"

**Housing** Corrosion resistant, marine grade aluminum

housing

**Finishing** Chromate conversion pretreatment followed by

electrostatic powder coating

**Fasteners** Stainless steel (AISI 304 / EN 1.4301 grade)

**Gasket** Liquid silicone

Lens / Reflector PMMA lens with high optical efficiency
Glass / Diffusor Tempered safety glass

Impact protection IK08

Ingress protection IP66

**Input voltage** 220-240V 50/60Hz

 Insulation class
 Class I

 Weight
 20.02 kg (3 m), 23.26 kg (4 m)

LED module High power LEDs on metal-core PCB

**Driver** Internal LED driver

Driver surge 10/6 kV

protection

Power factor > 0.95

**Through wiring** Single power cord entry

Operating -40...50°C

temperature

**Power cord** 20" of outdoor use rated flexible power cord

Packing box 40\*35\*7 cm

dimensions

**Pole detail** Poles are supplied with flange plate. Flange

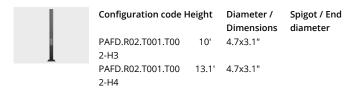
cover and anchorage can be ordered separately.

Embedded base is optional

**Notes** QUICK SHIP: Some variants will be delivered

faster. Please consult the factory.

## Product specific poles with base plate



Project name					Туре	Quantity	
Date			Note				

## LL2030.862-EN-T2-500-740-ONOFF-\_\_--\_--

Light distribution	Rated input power	Color temperature	Control	Product colors
<b>[T2]</b> Type II - 133x48°	[ <b>500</b> ] 48 W	[ <b>740]</b> 4000 K CRI 70	[ONOFF] On/Off	[HM1] Black
<b>[P4]</b> Pedestrian crosswalk distribution - 20x78°	[ <b>350</b> ] 34 W	[ <b>827</b> ] 2700 K CRI 80		[HM2] Dark gray
<b>[T1]</b> Type I - 111x48°	[ <b>700]</b> 67 W	[830] 3000 K CRI 80 [840] 4000 K CRI 80		[HM3] Anthracite gray
<b>[T2]</b> Type II - 149x54°				[ <b>HM4</b> ] Light gray
<b>[T3]</b> Type III - 143x63°				[HM5] White
<b>[T4]</b> Type IV - 117x64°				[HM6] Bronze
<b>[T5]</b> Type V - 117°				[CC] Custom color (Please specify RAL code)
Height	Extras			
[H3]	Consult the factory	_		
10' [H4]	[UNI] 120-277V 50/60Hz			
13.1' [HC]	Luminaire body options			
	[DPC] Double powder coating			