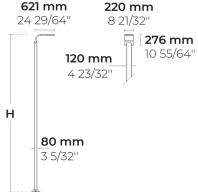
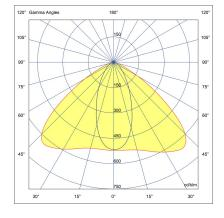
### **TILA S AFX 2 Module**

#### LL2030.862-EN-T1-700-840-ONOFF









Type I

#### Configuration

**Light distribution** [T1] 111x48° Delivered lumens flux 7500 lm Rated input power 67 W **Color temperature** 4000 K CRI 80 Luminaire efficacy 111 lm/W Lamp 32 LED **Color Deviation** 4 SDCM B3-U0-G1 **BUG** rating Lifetime L90 (hour) >102,000 Lifetime L80 (hour) >102,000

## Options

#### Technical information

Mounting	Direct pole or side bracket mountable. Tenon:
Mounting	Direct pole or side bracket mountable. Tenon

Ø2 1/4" x 4"

Housing Corrosion resistant, marine grade aluminum

housing

Finishing Chromate conversion pretreatment followed by

electrostatic powder coating

**Fasteners** Stainless steel (AISI 304 / EN 1.4301 grade)

Liquid silicone Gasket Lens / Reflector PMMA lens with high optical efficiency

Glass / Diffusor Tempered safety glass

Impact protection **IK08** 

Ingress protection IP66

Input voltage 220-240V 50/60Hz

**Insulation class** Class I

Weight 20.02 kg (3 m), 23.26 kg (4 m) **LED** module High power LEDs on metal-core PCB

Driver Internal LED driver

**Driver surge** 10/6 kV

protection **Power factor** > 0.95

Through wiring Single power cord entry

Operating -40...50°C

temperature

20" of outdoor use rated flexible power cord Power cord

Packing box 40\*35\*7 cm

dimensions

Poles are supplied with flange plate. Flange Pole detail

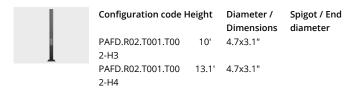
cover and anchorage can be ordered separately.

Embedded base is optional

Notes QUICK SHIP: Some variants will be delivered

faster. Please consult the factory.

# Product specific poles with base plate



Project na	me		Туре	Quantity	
Date		Note			

# LL2030.862-EN-T1-700-840-ONOFF-\_\_--\_--

Light distribution	Rated input power	Color temperature	Control	Product colors
<b>[T1]</b> Type I - 111x48°	[ <b>700</b> ] 67 W	[ <b>840</b> ] 4000 K CRI 80	[ONOFF] On/Off	[HM1] Black
<b>[P4]</b> Pedestrian crosswalk distribution - 20x78°	[ <b>350</b> ] 34 W	[ <b>827</b> ] 2700 K CRI 80		[HM2] Dark gray
[ <b>T2</b> ] Type II - 133x48°	[ <b>500</b> ] 48 W	[830] 3000 K CRI 80 [740] 4000 K CRI 70		[HM3] Anthracite gray
<b>[T2]</b> Type II - 149x54°				[HM4] Light gray
<b>[T3]</b> Type III - 143x63°				[HM5] White
<b>[T4]</b> Type IV - 117x64°				[HM6] Bronze
<b>[T5]</b> Type V - 117°				Custom color (Please specify RAL code)
Height	Extras			
[H3] 10' [H4] 13.1' [HC]	Consult the factory			
	[UNI] 120-277V 50/60Hz			
	Luminaire body options			
	[DPC] Double powder coating			