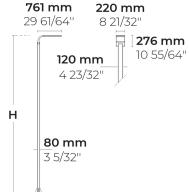
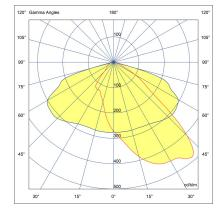
### **TILA S AFX 3 Module**

# heper, t

#### LL2030.863-US-T2-2-700-740









[**T2**] Type II

#### Configuration

**Light distribution** [T2] 149x54° Delivered lumens flux 13120 lm Rated input power 100 W **Color temperature** 4000 K CRI 70 125 lm/W **Luminaire efficacy** Lamp **48 LED Color Deviation** 4 SDCM **BUG** rating B2-U1-G2 >102,000 Lifetime L90 (hour) Lifetime L80 (hour) >102,000

#### Options

#### Technical information

Mounting	Direct pole or side bracket mountable. Tenon:
	Ø2 1/4" x 4"
Housing	Corrosion resistant, marine grade aluminum
	housing
Finishing	Chromate conversion pretreatment followed by
	electrostatic powder coating
Fasteners	Stainless steel (AISI 304 / EN 1.4301 grade)
Gasket	Liquid silicone
Lens / Reflector	PMMA lens with high optical efficiency
Glass / Diffusor	Tempered safety glass

Glass / DiffusorTempered safety glassImpact protectionIK08Ingress protectionIP66Input voltage120-277V 50/60HzInsulation classClass I

Weight 60.32 lbs (16.5'), 67.25 lbs (20')

LED module High power LEDs on metal-core PCB

Driver Internal LED driver

Through wiring Single power cord entry

Operating -40...50°C

temperature

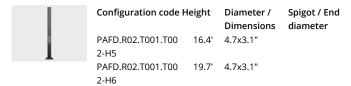
Power cord

20" of outdoor use rated flexible power cord
Pole detail

Poles are supplied with flange plate. Flange
cover and anchorage can be ordered separately.

Embedded base is optional

## Product specific poles with base plate



Project na	me		Туре	Quantity	
Date		Note			

## LL2030.863-US-T2-2-700-740-\_\_-\_-

Light distribution	Rated input power	Color temperature	Control	Product colors
<b>[T2]</b> Type II - 149x54°	[ <b>700]</b> 100 W	[ <b>740]</b> 4000 K CRI 70	[ONOFF] On/Off	[HM1] Black
[P4] Pedestrian crosswalk distribution - 20x78°  [T1] Type I - 111x48°  [T2] Type II - 133x48°  [T3] Type III - 143x63°  [T4] Type IV - 117x64°  [T5] Type V - 117°	[350] 50 W [500] 72 W	[827] 2700 K CRI 80 [830] 3000 K CRI 80 [840] 4000 K CRI 80	[ <b>0-10V</b> ] 0-10V	[HM2] Dark gray  [HM3] Anthracite gray  [HM4] Light gray  [HM5] White  [HM6] Bronze  [CC] Custom color (Please specify RAL code)
Height [H5] 16.4' [H6] 19.7' [HC]	Extras  Luminaire body options  [DPC]  Double powder coating			