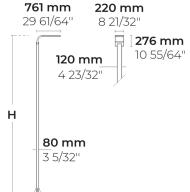
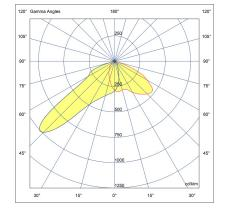
### **TILA S AFX 3 Module**

# **heper**

#### LL2030.863-US-P4-700-827









Pedestrian crosswalk distribution

#### Configuration

**Light distribution** [P4] 20x78° Delivered lumens flux 11635 lm Rated input power 100 W **Color temperature** 2700 K CRI 80 Luminaire efficacy 110 lm/W Lamp 48 I FD **Color Deviation** 3 SDCM B2-U1-G2 **BUG** rating Lifetime L90 (hour) >102,000 Lifetime L80 (hour) >102,000

#### Options

#### Technical information

Mounting
Direct pole or side bracket mountable. Tenon:

| Ø2 1/4" x 4" |
Housing	Corrosion resistant, marine grade aluminum housing
Finishing	Chromate conversion pretreatment followed by electrostatic powder coating
Fasteners	Stainless steel (AISI 304 / EN 1.4301 grade)
Gasket	Liquid silicone
Lens / Reflector	PMMA lens with high optical efficiency

Lens / ReflectorPMMA lens with high optical efficiencyGlass / DiffusorTempered safety glassImpact protectionIK08Ingress protectionIP66Input voltage120-277V 50/60HzInsulation classClass I

Weight 60.32 lbs (16.5'), 67.25 lbs (20')

LED module High power LEDs on metal-core PCB

Driver Internal LED driver

Through wiring Single power cord entry

Operating -40...50°C

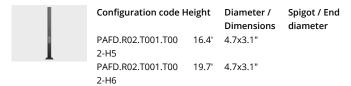
temperature

Power cord 20" of outdoor use rated flexible power cord
Pole detail Poles are supplied with flange plate. Flange
cover and anchorage can be ordered separately.

Embedded base is optional

and applicable standards.

## Product specific poles with base plate



Project name					Туре	Quantity	
Date			Note				

## LL2030.863-US-P4-700-827-\_\_--\_--

Light distribution	Rated input power	Color temperature	Control	Product colors
[P4] Pedestrian crosswalk distribution - 20x78°	[ <b>700]</b> 100 W	[ <b>827]</b> 2700 K CRI 80	[ONOFF] On/Off	[HM1] Black
[ <b>T1]</b> Type I - 111x48°	[ <b>350</b> ] 50 W	[830] 3000 K CRI 80	[ <b>0-10V</b> ] 0-10V	[HM2] Dark gray
<b>[T2]</b> Type II - 133x48°	[ <b>500]</b> 72 W	[ <b>740</b> ] 4000 K CRI 70		[HM3] Anthracite gray
<b>[T2]</b> Type II - 149x54°		[ <b>840</b> ] 4000 K CRI 80		[HM4] Light gray
<b>[T3]</b> Type III - 143x63°				[HM5] White
<b>[T4]</b> Type IV - 117x64°				[HM6] Bronze
<b>[T5]</b> Type V - 117°				Custom color (Pleas specify RAL code)
Height	Extras			
<b>[H5]</b> 16.4'	Luminaire body options			
[ <b>H6]</b> 19.7' [ <b>HC]</b>	[DPC] Double powder coating			