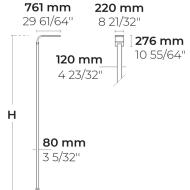
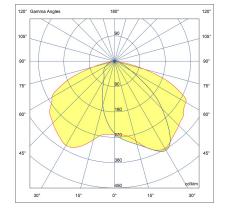
### **TILA S AFX 3 Module**

#### LL2030.863-EN-T3-700-827-ONOFF









Type III

#### Configuration

**Light distribution** [T3] 143x63° Delivered lumens flux 10800 lm Rated input power 100 W **Color temperature** 2700 K CRI 80 **Luminaire efficacy** 102 lm/W Lamp 48 LED **Color Deviation** 3 SDCM B2-U1-G2 **BUG** rating Lifetime L90 (hour) >102,000 Lifetime L80 (hour) >102,000

## Options

#### Technical information

<b>Mounting</b> Direct p	le or side bracket mountable. Tenon:
--------------------------	--------------------------------------

Ø2 1/4" x 4"

Housing Corrosion resistant, marine grade aluminum

housing

Finishing Chromate conversion pretreatment followed by

electrostatic powder coating

Stainless steel (AISI 304 / EN 1.4301 grade) **Fasteners** Gasket

Liquid silicone

Lens / Reflector PMMA lens with high optical efficiency Glass / Diffusor Tempered safety glass

**IK08** 

Impact protection

Ingress protection IP66

Input voltage 220-240V 50/60Hz Class I

**Insulation class** Weight 27.42 kg (5 m), 30.57 kg (6 m)

High power LEDs on metal-core PCB **LED** module

Driver Internal LED driver

**Driver surge** 10/6 kV protection

**Power factor** > 0.95

Through wiring Single power cord entry

Operating -40...50°C

temperature

20" of outdoor use rated flexible power cord Power cord

Packing box 40\*35\*7 cm

dimensions

Poles are supplied with flange plate. Flange Pole detail

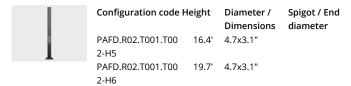
cover and anchorage can be ordered separately.

Embedded base is optional

Notes QUICK SHIP: Some variants will be delivered

faster. Please consult the factory.

# Product specific poles with base plate



Project na	ect name		Туре	Quantity			
Date			Note				

# LL2030.863-EN-T3-700-827-ONOFF-\_\_--\_--

Light distribution	Rated input power	Color temperature	Control	Product colors
<b>[T3]</b> Type III - 143x63°	[ <b>700</b> ] 100 W	[ <b>827</b> ] 2700 K CRI 80	[ONOFF] On/Off	[HM1] Black
<b>[P4]</b> Pedestrian crosswalk distribution - 20x78°	[ <b>350</b> ] 50 W	[ <b>830]</b> 3000 K CRI 80		[HM2] Dark gray
<b>[T1]</b> Type I - 111x48°	[ <b>500]</b> 72 W	[740] 4000 K CRI 70 [840] 4000 K CRI 80		[HM3] Anthracite gray
<b>[T2]</b> Type II - 133x48°				[HM4] Light gray
<b>[T2]</b> Type II - 149x54°				[HM5] White
<b>[T4]</b> Type IV - 117x64°				[HM6] Bronze
<b>[T5]</b> Type V - 117°				Custom color (Please specify RAL code)
Height	Extras			
[H5] 16.4' [H6] 19.7' [HC]	Consult the factory	1		
	[UNI] 120-277V 50/60Hz			
	Luminaire body options			
	[DPC] Double powder coating			