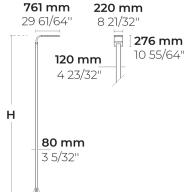
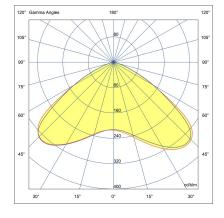
#### **TILA S AFX 3 Module**

# heper t

#### LL2030.863-EN-T5-500-830-ONOFF









Type V

# Configuration

**Light distribution** [T5] 117° Delivered lumens flux 9380 lm Rated input power 72 W **Color temperature** 3000 K CRI 80 Luminaire efficacy 125 lm/W Lamp 48 LED **Color Deviation** 3 SDCM B3-U0-G0 **BUG** rating Lifetime L90 (hour) >102,000 Lifetime L80 (hour) >102,000

#### Options

#### Technical information

Mounting	Direct pole or side bracket mountable. Tenon:
	Ø2 1/4" v 4"

Ø2 1/4" x 4"

**Housing** Corrosion resistant, marine grade aluminum

housing

**Finishing** Chromate conversion pretreatment followed by

electrostatic powder coating

Fasteners Stainless steel (AISI 304 / EN 1.4301 grade)
Gasket Liquid silicone

Gasket Liquid silicone
Lens / Reflector PMMA lens with high optical efficiency

Glass / Diffusor Tempered safety glass Impact protection IK08

Ingress protection IP66

Input voltage220-240V 50/60HzInsulation classClass I

Weight 27.42 kg (5 m), 30.57 kg (6 m)

LED module High power LEDs on metal-core PCB

**Driver** Internal LED driver **Driver surge** 10/6 kV

protection

Power factor > 0.95

**Through wiring**Single power cord entry **Operating**-40...50°C

temperature

**Power cord** 20" of outdoor use rated flexible power cord

Packing box 40\*35\*7 cm

dimensions

**Pole detail** Poles are supplied with flange plate. Flange

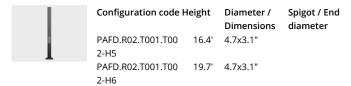
cover and anchorage can be ordered separately.

Embedded base is optional

**Notes** QUICK SHIP: Some variants will be delivered

faster. Please consult the factory.

## Product specific poles with base plate



Project na	me		Туре	Quantity	
Date		Note			

## LL2030.863-EN-T5-500-830-ONOFF-\_\_-\_-

Light distribution	Rated input power	Color temperature	Control	Product colors
<b>[T5]</b> Type V - 117°	[ <b>500]</b> 72 W	[ <b>830</b> ] 3000 K CRI 80	[ONOFF] On/Off	[HM1] Black
[P4] Pedestrian crosswalk distribution - 20x78°  [T1] Type I - 111x48°  [T2] Type II - 133x48°  [T2] Type II - 149x54°  [T3] Type III - 143x63°  [T4] Type IV - 117x64°	[350] 50 W [700] 100 W	[827] 2700 K CRI 80 [740] 4000 K CRI 70 [840] 4000 K CRI 80		[HM2] Dark gray  [HM3] Anthracite gray  [HM4] Light gray  [HM5] White  [HM6] Bronze  [CC] Custom color (Please specify RAL code)
Height	Extras			
[H5] 16.4' [H6] 19.7' [HC]	Consult the factory			
	[UNI] 120-277V 50/60Hz			
	Luminaire body options			
	[DPC] Double powder coating			