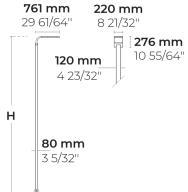
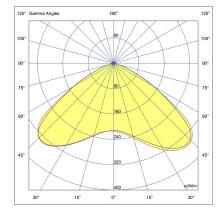
#### **TILA S AFX 3 Module**

# heper<sub>USA</sub>

#### LL2030.863-EN-T5-500-740-ONOFF









Type V

## Configuration

**Light distribution** [T5] 117° Delivered lumens flux 10615 lm Rated input power 72 W **Color temperature** 4000 K CRI 70 Luminaire efficacy 141 lm/W Lamp 48 I FD **Color Deviation** 4 SDCM B3-U0-G1 **BUG** rating Lifetime L90 (hour) >102,000 Lifetime L80 (hour) >102,000

#### Options

#### Technical information

**Mounting** Direct pole or side bracket mountable. Tenon:

Ø2 1/4" x 4"

**Housing** Corrosion resistant, marine grade aluminum

housing

**Finishing** Chromate conversion pretreatment followed by

electrostatic powder coating

**Fasteners** Stainless steel (AISI 304 / EN 1.4301 grade)

**Gasket** Liquid silicone

Lens / Reflector PMMA lens with high optical efficiency
Glass / Diffusor Tempered safety glass

Impact protection IK08

Ingress protection IP66

**Input voltage** 220-240V 50/60Hz

Insulation class Class I

Weight 27.42 kg (5 m), 30.57 kg (6 m)
LED module High power LEDs on metal-core PCB

**Driver** Internal LED driver

**Driver surge** 10/6 kV

protection

Power factor > 0.95

**Through wiring** Single power cord entry

Operating -40...50°C

temperature

**Power cord** 20" of outdoor use rated flexible power cord

Packing box 40\*35\*7 cm

dimensions

**Pole detail** Poles are supplied with flange plate. Flange

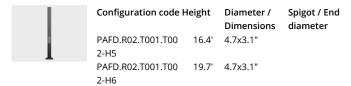
cover and anchorage can be ordered separately.

Embedded base is optional

**Notes** QUICK SHIP: Some variants will be delivered

faster. Please consult the factory.

## Product specific poles with base plate



Project name					Туре	Quantity	
Date			Note				

## LL2030.863-EN-T5-500-740-ONOFF-\_\_--\_--

Light distribution	Rated input power	Color temperature	Control	Product colors
<b>[T5]</b> Type V - 117°	[ <b>500</b> ] 72 W	[ <b>740]</b> 4000 K CRI 70	[ONOFF] On/Off	[HM1] Black
[P4] Pedestrian crosswalk distribution - 20x78°  [T1] Type I - 111x48°  [T2] Type II - 133x48°  [T2] Type II - 149x54°  [T3] Type III - 143x63°  [T4] Type IV - 117x64°	[350] 50 W [700] 100 W	[827] 2700 K CRI 80 [830] 3000 K CRI 80 [840] 4000 K CRI 80		[HM2] Dark gray  [HM3] Anthracite gray  [HM4] Light gray  [HM5] White  [HM6] Bronze  [CC] Custom color (Please
<b>Height</b> [ <b>H5</b> ] 16.4'	Extras  Consult the factory  [UNI]			specify RAL code)
[ <b>H6]</b> 19.7' [ <b>HC]</b>	Luminaire body options  [DPC] Double powder coating			