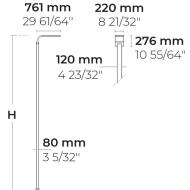
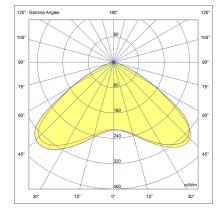
### **TILA S AFX 3 Module**

# heper "

#### LL2030.863-US-T5-350-740









Type V

#### Configuration

**Light distribution** [T5] 117° Delivered lumens flux 7035 lm Rated input power 50 W **Color temperature** 4000 K CRI 70 Luminaire efficacy 138 lm/W Lamp 48 I FD **Color Deviation** 4 SDCM B2-U0-G0 **BUG** rating Lifetime L90 (hour) >102,000 Lifetime L80 (hour) >102,000

#### Options

#### Technical information

Mounting Direct pole or side bracket mountable. Tenon: Ø2 1/4" x 4" Corrosion resistant, marine grade aluminum Housing housing Finishing Chromate conversion pretreatment followed by electrostatic powder coating **Fasteners** Stainless steel (AISI 304 / EN 1.4301 grade) Liquid silicone Gasket Lens / Reflector PMMA lens with high optical efficiency Glass / Diffusor Tempered safety glass Impact protection **IK08** 

Ingress protection
Ingut voltage
Insulation class
Weight
120-277V 50/60Hz
60.32 lbs (16.5'), 67.25 lbs (20')
LED module

IP66
120-277V 50/60Hz
60.32 lbs (16.5'), 67.25 lbs (20')

DriverInternal LED driverThrough wiringSingle power cord entryOperating-40...50°C

temperature

Power cord

20" of outdoor use rated flexible power cord

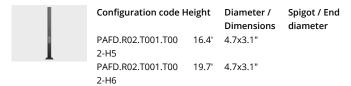
Pole detail

Poles are supplied with flange plate. Flange
cover and anchorage can be ordered separately.

Embedded base is optional

and applicable standards.

## Product specific poles with base plate



Project na	Project name					Quantity	
Date			Note				

## LL2030.863-US-T5-350-740-\_\_--\_--

Light distribution	Rated input power	Color temperature	Control	Product colors
<b>[T5]</b> Type V - 117°	[ <b>350]</b> 50 W	[ <b>740]</b> 4000 K CRI 70	[ONOFF] On/Off	[HM1] Black
[P4] Pedestrian crosswalk distribution - 20x78°  [T1] Type I - 111x48°  [T2] Type II - 133x48°  [T2] Type II - 149x54°  [T3] Type III - 143x63°  [T4] Type IV - 117x64°	[500] 72 W [700] 100 W	[827] 2700 K CRI 80 [830] 3000 K CRI 80 [840] 4000 K CRI 80	[ <b>0-10V</b> ] 0-10V	[HM2] Dark gray  [HM3] Anthracite gray  [HM4] Light gray  [HM5] White  [HM6] Bronze  [CC] Custom color (Please specify RAL code)
Height [H5] 16.4' [H6] 19.7' [HC]	Extras  Luminaire body options  [DPC]  Double powder coating			