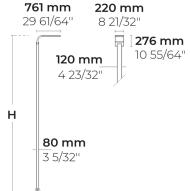
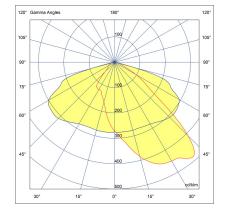
### **TILA S AFX 3 Module**

# heper, t

#### LL2030.863-US-T2-2-350-830









[**T2**] Type II

#### Configuration

**Light distribution** [T2] 149x54° Delivered lumens flux 6030 lm Rated input power 50 W **Color temperature** 3000 K CRI 80 Luminaire efficacy 118 lm/W Lamp 48 I FD **Color Deviation** 3 SDCM B1-U0-G1 **BUG** rating Lifetime L90 (hour) >102,000 Lifetime L80 (hour) >102,000

#### Options

#### Technical information

Mounting Direct pole or side bracket mountable. Tenon: Ø2 1/4" x 4" Corrosion resistant, marine grade aluminum Housing housing Finishing Chromate conversion pretreatment followed by electrostatic powder coating **Fasteners** Stainless steel (AISI 304 / EN 1.4301 grade) Liquid silicone Gasket Lens / Reflector PMMA lens with high optical efficiency Glass / Diffusor Tempered safety glass Impact protection **IK08** 

Ingress protectionIP66Input voltage120-277V 50/60HzInsulation classClass I

Weight 60.32 lbs (16.5'), 67.25 lbs (20')

LED module High power LEDs on metal-core PCB

Driver Internal LED driver

Through wiring Single power cord entry

Operating -40...50°C

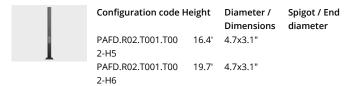
temperature

Power cord20" of outdoor use rated flexible power cordPole detailPoles are supplied with flange plate. Flangecover and anchorage can be ordered separately.

Embedded base is optional

and applicable standards.

## Product specific poles with base plate



Project name					Туре	Quantity	
Date			Note				

## LL2030.863-US-T2-2-350-830-\_\_--\_--

Light distribution	Rated input power	Color temperature	Control	Product colors
<b>[T2]</b> Type II - 149x54°	[ <b>350</b> ] 50 W	[830] 3000 K CRI 80	[ONOFF] On/Off	[HM1] Black
[P4] Pedestrian crosswalk distribution - 20x78°  [T1] Type I - 111x48°  [T2] Type II - 133x48°  [T3] Type III - 143x63°  [T4] Type IV - 117x64°  [T5] Type V - 117°	[500] 72 W [700] 100 W	[827] 2700 K CRI 80 [740] 4000 K CRI 70 [840] 4000 K CRI 80	[ <b>0-10V</b> ] 0-10V	[HM2] Dark gray  [HM3] Anthracite gray  [HM4] Light gray  [HM5] White  [HM6] Bronze  [CC] Custom color (Please specify RAL code)
Height [H5] 16.4' [H6] 19.7' [HC]	Extras  Luminaire body options  [DPC]  Double powder coating			