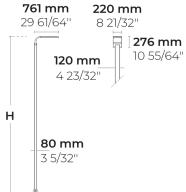
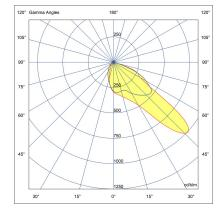
TILA S AFX 3 Module

heper

LL2030.863-EN-P4-350-827-ONOFF









Pedestrian crosswalk distribution

Configuration

Light distribution [P4] 20x78° Delivered lumens flux 6170 lm Rated input power 50 W **Color temperature** 2700 K CRI 80 **Luminaire efficacy** 121 lm/W Lamp 48 LED **Color Deviation** 3 SDCM B2-U0-G1 **BUG** rating Lifetime L90 (hour) >102,000 Lifetime L80 (hour) >102,000

Options

Gasket

Glass / Diffusor

Technical information

Mounting Direct p	le or side bracket mountable. Tenon:
--------------------------	--------------------------------------

Ø2 1/4" x 4"

Housing Corrosion resistant, marine grade aluminum

housing

-40...50°C

Finishing Chromate conversion pretreatment followed by

electrostatic powder coating

Fasteners Stainless steel (AISI 304 / EN 1.4301 grade)

Liquid silicone

Lens / Reflector PMMA lens with high optical efficiency

Tempered safety glass

Impact protection IK08

Ingress protection IP66

Input voltage 220-240V 50/60Hz

Insulation class Class I

Weight 27.42 kg (5 m), 30.57 kg (6 m)

 LED module
 High power LEDs on metal-core PCB

 Driver
 Internal LED driver

Driver surge 10/6 kV

protection

Power factor > 0.95

Through wiring Single power cord entry

Operating

temperature

Power cord 20" of outdoor use rated flexible power cord

Packing box 40*35*7 cm

dimensions

Pole detail Poles are supplied with flange plate. Flange

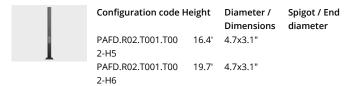
cover and anchorage can be ordered separately.

Embedded base is optional

Notes QUICK SHIP: Some variants will be delivered

faster. Please consult the factory.

Product specific poles with base plate



Project na	me	e		Туре	Quantity		
Date			Note				

LL2030.863-EN-P4-350-827-ONOFF-__-_-_-

Light distribution	Rated input power	Color temperature	Control	Product colors
[P4] Pedestrian crosswalk	[350] 50 W	[827] 2700 K CRI 80	[ONOFF] On/Off	[HM1] Black
distribution - 20x78° [T1] Type I - 111x48°	[500] 72 W	[830] 3000 K CRI 80		[HM2] Dark gray
[T2] Type II - 133x48°	[700] 100 W	[740] 4000 K CRI 70 [840] 4000 K CRI 80		[HM3] Anthracite gray
[T2] Type II - 149x54°				[HM4] Light gray
[T3] Type III - 143x63°				[HM5] White
[T4] Type IV - 117x64°				[HM6] Bronze
[T5] Type V - 117°				[CC] Custom color (Please specify RAL code)
Height	Extras			
[H5] 16.4' [H6] 19.7' [HC]	Consult the factory	1		
	[UNI] 120-277V 50/60Hz			
	Luminaire body options			
	[DPC] Double powder coating			