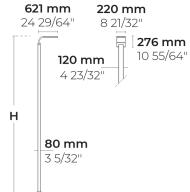
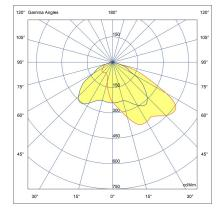
### **TILA S AFX 1 Module**

# heper t

#### LL2030.861-US-T4-350-827









[**T4**] Type IV

### Configuration

**Light distribution** [T4] 117x64° **Delivered lumens flux** 1980 lm Rated input power 18 W **Color temperature** 2700 K CRI 80 **Luminaire efficacy** 110 lm/W Lamp 16 LED **Color Deviation** 3 SDCM **BUG** rating B1-U0-G0 >102,000 Lifetime L90 (hour) Lifetime L80 (hour) >102,000

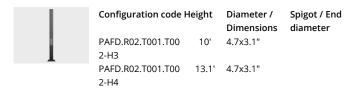
#### Options

Technical inform	nation
Mounting	Direct pole or side bracket mountable. Tenon:
	Ø2 1/4" x 4"
Housing	Corrosion resistant, marine grade aluminum
	housing
Finishing	Chromate conversion pretreatment followed by
	electrostatic powder coating
Fasteners	Stainless steel (AISI 304 / EN 1.4301 grade)
Gasket	Liquid silicone
Lens / Reflector	PMMA lens with high optical efficiency
Glass / Diffusor	Tempered safety glass
Impact protection	IK08
Ingress protection	IP66
Input voltage	120-277V 50/60Hz
Insulation class	Class I
Weight	42.72 lbs (10'), 49.85 lbs (13')
LED module	High power LEDs on metal-core PCB
Driver	Internal LED driver
Driver surge	4/2 kV
protection	
Power factor	> 0.90
Through wiring	Single power cord entry
Operating	-4050°C
temperature	
B	2011 - 6

Power cord20" of outdoor use rated flexible power cordPole detailPoles are supplied with flange plate. Flange<br/>cover and anchorage can be ordered separately.

Embedded base is optional

## Product specific poles with base plate



Project na	me			Туре	Quantity		
Date			Note				

# LL2030.861-US-T4-350-827-\_\_--\_--

Light distribution	Rated input power	Color temperature	Control	Product colors
<b>[T4]</b> Type IV - 117x64°	[ <b>350]</b> 18 W	[ <b>827</b> ] 2700 K CRI 80	[ONOFF] On/Off	[HM1] Black
[P4] Pedestrian crosswalk distribution - 20x78°  [T1] Type I - 111x48°  [T2] Type II - 133x48°  [T2] Type II - 149x54°  [T3] Type III - 143x63°  [T5] Type V - 117°	[500] 25 W [700] 35 W	[830] 3000 K CRI 80 [740] 4000 K CRI 70 [840] 4000 K CRI 80	[ <b>0-10V</b> ] 0-10V	[HM2] Dark gray  [HM3] Anthracite gray  [HM4] Light gray  [HM5] White  [HM6] Bronze  [CC] Custom color (Please specify RAL code)
Height [H3] 10' [H4] 13.1' [HC]	Extras  Luminaire body options  [DPC]  Double powder coating			