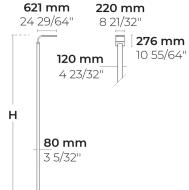
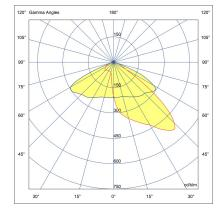
TILA S AFX 1 Module

LL2030.861-US-T2-350-827









[T2] Type II

Configuration

Light distribution [T2] 133x48° Delivered lumens flux 1975 lm Rated input power 18 W **Color temperature** 2700 K CRI 80 Luminaire efficacy 109 lm/W Lamp 16 LED **Color Deviation** 3 SDCM B0-U0-G0 **BUG** rating Lifetime L90 (hour) >102,000 Lifetime L80 (hour) >102,000

Options

Gasket

Glass / Diffusor

Technical information

Mounting Direct pole or side bracket mountable. Tenon:

Ø2 1/4" x 4"

Housing Corrosion resistant, marine grade aluminum

housing

Finishing Chromate conversion pretreatment followed by

electrostatic powder coating

Fasteners Stainless steel (AISI 304 / EN 1.4301 grade)

Liquid silicone

Lens / Reflector PMMA lens with high optical efficiency

> Tempered safety glass **IK08**

Impact protection Ingress protection IP66

Input voltage 120-277V 50/60Hz

Insulation class Class I

Weight 42.72 lbs (10'), 49.85 lbs (13')

LED module High power LEDs on metal-core PCB

Driver Internal LED driver

Driver surge 4/2 kV

protection

Power factor > 0.90

Through wiring Single power cord entry Operating -40...50°C

temperature

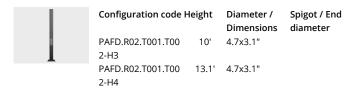
20" of outdoor use rated flexible power cord Power cord Pole detail

Poles are supplied with flange plate. Flange

cover and anchorage can be ordered separately.

Embedded base is optional

Product specific poles with base plate



Project name					Туре	Quantity	
Date			Note				

LL2030.861-US-T2-350-827-__--_--

Light distribution	Rated input power	Color temperature	Control	Product colors
[T2] Type II - 133x48°	[350] 18 W	[827] 2700 K CRI 80	[ONOFF] On/Off	[HM1] Black
[P4] Pedestrian crosswalk distribution - 20x78° [T1] Type I - 111x48° [T2] Type II - 149x54° [T3] Type III - 143x63°	[500] 25 W [700] 35 W	[830] 3000 K CRI 80 [740] 4000 K CRI 70 [840] 4000 K CRI 80	[0-10V] 0-10V	[HM2] Dark gray [HM3] Anthracite gray [HM4] Light gray [HM5] White
[T4] Type IV - 117x64° [T5] Type V - 117°				[HM6] Bronze [CC] Custom color (Please specify RAL code)
Height	Extras			
[H3] 10'	Luminaire body options			
[H4] 13.1' [HC]	[DPC] Double powder coating			