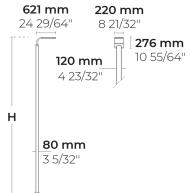
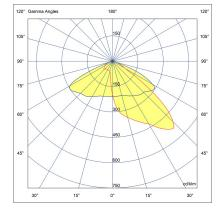
TILA S AFX 1 Module

heper_{USA}

LL2030.861-US-T2-350-840









Type II

Configuration

Light distribution [T2] 133x48° Delivered lumens flux 1975 lm Rated input power 18 W **Color temperature** 4000 K CRI 80 **Luminaire efficacy** 109 lm/W Lamp 16 LED **Color Deviation** 4 SDCM **BUG** rating B0-U0-G0 >102,000 Lifetime L90 (hour) Lifetime L80 (hour) >102,000

Options

Technical information

| Mounting | Direct pole or side bracket mountable. Tenon: |
|--------------------|---|
| | Ø2 1/4" x 4" |
| Housing | Corrosion resistant, marine grade aluminum |
| | housing |
| Finishing | Chromate conversion pretreatment followed by |
| | electrostatic powder coating |
| Fasteners | Stainless steel (AISI 304 / EN 1.4301 grade) |
| Gasket | Liquid silicone |
| Lens / Reflector | PMMA lens with high optical efficiency |
| Glass / Diffusor | Tempered safety glass |
| Impact protection | IK08 |
| Ingress protection | IP66 |

Input voltage 120-277V 50/60Hz
Insulation class Class I
Weight 42.72 lbs (10'), 49.85 lbs (13')
LED module High power LEDs on metal-core PCB
Driver Internal LED driver

Driver surge protection

Power factor> 0.90Through wiringSingle power cord entryOperating-40...50°C

temperature

Power cord

20" of outdoor use rated flexible power cord

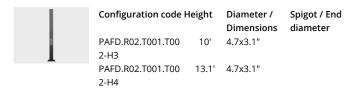
Pole detail

Poles are supplied with flange plate. Flange
cover and anchorage can be ordered separately.

Embedded base is optional

4/2 kV

Product specific poles with base plate



| Project na | me | | Туре | Quantity | |
|------------|----|------|------|----------|--|
| Date | | Note | | | |

LL2030.861-US-T2-350-840-__--_

| Light distribution | Rated input power | Color temperature | Control | Product colors |
|---|--|--|---------------------------|--|
| [T2] Type II - 133x48° | [350] 18 W | [840] 4000 K CRI 80 | [ONOFF] On/Off | [HM1] Black |
| [P4] Pedestrian crosswalk distribution - 20x78° [T1] Type I - 111x48° [T2] Type II - 149x54° [T3] Type III - 143x63° [T4] Type IV - 117x64° [T5] Type V - 117° | [500] 25 W [700] 35 W | [827] 2700 K CRI 80 [830] 3000 K CRI 80 [740] 4000 K CRI 70 | [0-10V] 0-10V | [HM2] Dark gray [HM3] Anthracite gray [HM4] Light gray [HM5] White [HM6] Bronze [CC] Custom color (Please |
| Height [H3] 10' [H4] 13.1' [HC] | Extras Luminaire body options [DPC] Double powder coating | | | specify RAL code) |