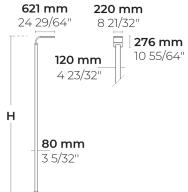
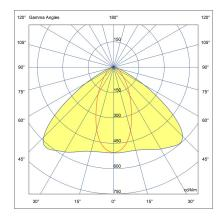
### **TILA S AFX 1 Module**

# heper<sub>USA</sub>

#### LL2030.861-US-T1-700-840









Type I

#### Configuration

**Light distribution** [T1] 111x48° Delivered lumens flux 3750 lm Rated input power 35 W **Color temperature** 4000 K CRI 80 Luminaire efficacy 107 lm/W Lamp 16 LED **Color Deviation** 4 SDCM B2-U0-G1 **BUG** rating Lifetime L90 (hour) >102,000 Lifetime L80 (hour) >102,000

#### Options

#### Technical information

Mounting
Direct pole or side bracket mountable. Tenon:

Ø2 1/4" x 4"

Housing
Corrosion resistant, marine grade aluminum
housing

Finishing
Chromate conversion pretreatment followed by
electrostatic powder coating

Fasteners

Stainless steel (AISI 304 / EN 1.4301 grade)

Gasket

Liquid silicone

Lens / Reflector

PMMA lens with high optical efficiency

Glass / Diffusor

Impact protection

Ingress protection

Input voltage

Input voltage

Insulation class

Stainless steel (AISI 304 / EN 1.4301 grade)

PMMA lens with high optical efficiency

Ik08

IR08

Insulation class Class I
Weight 42.72 lbs (10'), 49.85 lbs (13')
LED module High power LEDs on metal-core PCB
Driver Internal LED driver
Driver surge 4/2 kV

protection

temperature

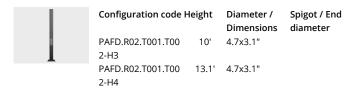
and applicable standards.

Power factor> 0.90Through wiringSingle power cord entryOperating-40...50°C

Power cord 20" of outdoor use rated flexible power cord
Pole detail Poles are supplied with flange plate. Flange
cover and anchorage can be ordered separately.

Embedded base is optional

## Product specific poles with base plate



Project name					Туре	Quantity	
Date			Note				

## LL2030.861-US-T1-700-840-\_\_--\_

Light distribution	Rated input power	Color temperature	Control	Product colors
<b>[T1]</b> Type I - 111x48°	[ <b>700]</b> 35 W	[ <b>840]</b> 4000 K CRI 80	[ONOFF] On/Off	[HM1] Black
[P4] Pedestrian crosswalk distribution - 20x78°  [T2] Type II - 133x48°	[ <b>350</b> ] 18 W [ <b>500</b> ] 25 W	[827] 2700 K CRI 80 [830] 3000 K CRI 80 [740]	[ <b>0-10V</b> ] 0-10V	[HM2] Dark gray [HM3] Anthracite gray
<b>[T2]</b> Type II - 149x54°		4000 K CRI 70		[HM4] Light gray
<b>[T3]</b> Type III - 143x63°				[HM5] White
<b>[T4]</b> Type IV - 117x64°				[ <b>HM6</b> ] Bronze
<b>[T5]</b> Type V - 117°				[CC]
Height	Extras			
<b>[H3]</b> 10'	Luminaire body options			
[H4] 13.1' [HC]	[DPC] Double powder coating			