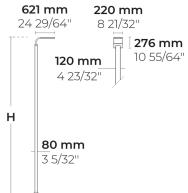
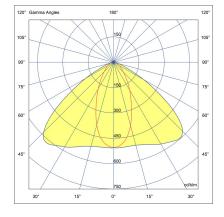
#### **TILA S AFX 1 Module**

# heper "

#### LL2030.861-US-T1-700-740









Type I

#### Configuration

**Light distribution** [T1] 111x48° **Delivered lumens flux** 4445 lm Rated input power 35 W **Color temperature** 4000 K CRI 70 **Luminaire efficacy** 127 lm/W Lamp 16 LED **Color Deviation** 4 SDCM **BUG** rating B2-U0-G1 >102,000 Lifetime L90 (hour) Lifetime L80 (hour) >102,000

#### Options

#### Technical information

recrimear inform	recinical information				
Mounting	Direct pole or side bracket mountable. Tenon:				
	Ø2 1/4" x 4"				
Housing	Corrosion resistant, marine grade aluminum				
	housing				
Finishing	Chromate conversion pretreatment followed by				
	electrostatic powder coating				
Fasteners	Stainless steel (AISI 304 / EN 1.4301 grade)				
Gasket	Liquid silicone				
Lens / Reflector	PMMA lens with high optical efficiency				
Glass / Diffusor	Tempered safety glass				
Impact protection	IK08				
Ingress protection	IP66				
Input voltage	120-277V 50/60Hz				
Insulation class	Class I				
Weight	42.72 lbs (10'), 49.85 lbs (13')				
LED module	High power LEDs on metal-core PCB				
Driver	Internal LED driver				

Driver surge protection

Power factor> 0.90Through wiringSingle power cord entryOperating-40...50°C

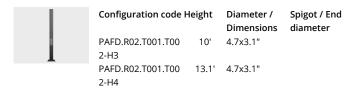
temperature

Power cord 20" of outdoor use rated flexible power cord
Pole detail Poles are supplied with flange plate. Flange
cover and anchorage can be ordered separately.

4/2 kV

Embedded base is optional

### Product specific poles with base plate



Project na	me		Туре	Quantity	
Date		Note			

## LL2030.861-US-T1-700-740-\_\_--\_

Light distribution	Rated input power	Color temperature	Control	Product colors
<b>[T1]</b> Type I - 111x48°	[ <b>700]</b> 35 W	[ <b>740]</b> 4000 K CRI 70	[ONOFF] On/Off	[HM1] Black
[P4] Pedestrian crosswalk distribution - 20x78°  [T2]	[350] 18 W [500] 25 W	[827] 2700 K CRI 80 [830] 3000 K CRI 80	[ <b>0-10V</b> ] 0-10V	[HM2] Dark gray [HM3]
Type II - 133x48°  [T2]  Type II - 149x54°		[ <b>840</b> ] 4000 K CRI 80		Anthracite gray  [HM4]  Light gray
<b>[T3]</b> Type III - 143x63°				[HM5] White
<b>[T4]</b> Type IV - 117x64°				[HM6] Bronze
<b>[T5]</b> Type V - 117°				[CC] Custom color (Please specify RAL code)
Height	Extras			
[ <b>H3</b> ] 10'	Luminaire body options			
[H4] 13.1' [HC]	[DPC] Double powder coating			