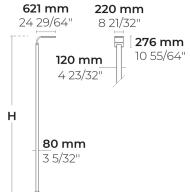
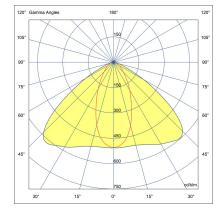
### **TILA S AFX 1 Module**

#### LL2030.861-US-T1-500-830









Type I

### Configuration

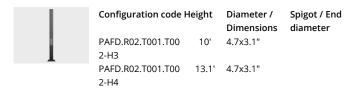
**Light distribution** [T1] 111x48° **Delivered lumens flux** 2895 lm Rated input power 25 W **Color temperature** 3000 K CRI 80 **Luminaire efficacy** 115 lm/W Lamp 16 LED **Color Deviation** 3 SDCM **BUG** rating B1-U0-G1 >102,000 Lifetime L90 (hour) Lifetime L80 (hour) >102,000

#### Options

Technical inform	ation
Mounting	Direct pole or side bracket mountable. Tenon:
	Ø2 1/4" x 4"
Housing	Corrosion resistant, marine grade aluminum
	housing
Finishing	Chromate conversion pretreatment followed by
	electrostatic powder coating
Fasteners	Stainless steel (AISI 304 / EN 1.4301 grade)
Gasket	Liquid silicone
Lens / Reflector	PMMA lens with high optical efficiency
Glass / Diffusor	Tempered safety glass
Impact protection	IK08
Ingress protection	IP66
Input voltage	120-277V 50/60Hz
Insulation class	Class I
Weight	42.72 lbs (10'), 49.85 lbs (13')
LED module	High power LEDs on metal-core PCB
Driver	Internal LED driver
Driver surge	4/2 kV
protection	
Power factor	> 0.90
Through wiring	Single power cord entry
Operating	-4050°C
temperature	
Power cord	20" of outdoor use rated flexible power cord
Pole detail	Poles are supplied with flange plate. Flange

Poles are supplied with flange plate. Flange cover and anchorage can be ordered separately. Embedded base is optional

## Product specific poles with base plate



Project na	me		Туре	Quantity	
Date		Note			

# LL2030.861-US-T1-500-830-\_\_--\_

Light distribution	Rated input power	Color temperature	Control	Product colors
<b>[T1]</b> Type I - 111x48°	[ <b>500</b> ] 25 W	[ <b>830]</b> 3000 K CRI 80	[ONOFF] On/Off	[HM1] Black
[P4] Pedestrian crosswalk distribution - 20x78°  [T2]	[350] 18 W [700] 35 W	[ <b>827</b> ] 2700 K CRI 80 [ <b>740</b> ] 4000 K CRI 70	[ <b>0-10V</b> ] 0-10V	[HM2] Dark gray  [HM3] Anthracite gray
Type II - 133x48° <b>[T2]</b> Type II - 149x54°		[ <b>840]</b> 4000 K CRI 80		[HM4] Light gray
<b>[T3]</b> Type III - 143x63°				[HM5] White
<b>[T4]</b> Type IV - 117x64°				[HM6] Bronze
<b>[T5]</b> Type V - 117°				[CC]  Custom color (Please specify RAL code)
Height	Extras			
[ <b>H3</b> ] 10'	Luminaire body options			
[H4] 13.1' [HC]	[DPC] Double powder coating			