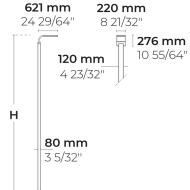
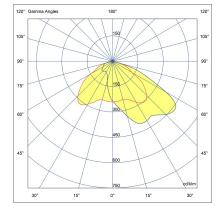
### **TILA S AFX 1 Module**

# heper "

#### LL2030.861-EN-T4-500-827-ONOFF









Type IV

#### Configuration

**Light distribution** [T4] 117x64° Delivered lumens flux 2805 lm Rated input power 25 W **Color temperature** 2700 K CRI 80 Luminaire efficacy 112 lm/W Lamp 16 LED **Color Deviation** 3 SDCM B1-U0-G1 **BUG** rating Lifetime L90 (hour) >102,000 Lifetime L80 (hour) >102,000

#### Options

#### Technical information

**Mounting** Direct pole or side bracket mountable. Tenon:

Ø2 1/4" x 4"

**Housing** Corrosion resistant, marine grade aluminum

housing

**Finishing** Chromate conversion pretreatment followed by

electrostatic powder coating

**Fasteners** Stainless steel (AISI 304 / EN 1.4301 grade)

Gasket Liquid silicone
Lens / Reflector PMMA lens with high optical efficiency

Glass / Diffusor Tempered safety glass

Impact protection IK08

Ingress protection IP66

Input voltage 220-240V 50/60Hz

Insulation class Class I

**Weight** 19.42 kg (3 m), 22.66 kg (4 m)

**LED module** High power LEDs on metal-core PCB

**Driver** Internal LED driver

**Driver surge** 10/6 kV

protection

Power factor > 0.95

**Through wiring** Single power cord entry

Operating -40...50°C

temperature

**Power cord** 20" of outdoor use rated flexible power cord

Packing box 40\*35\*7 cm

dimensions

**Pole detail** Poles are supplied with flange plate. Flange

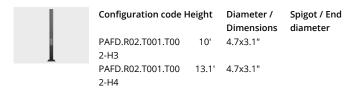
cover and anchorage can be ordered separately.

Embedded base is optional

**Notes** QUICK SHIP: Some variants will be delivered

faster. Please consult the factory.

## Product specific poles with base plate



Project name					Туре	Quantity	
Date			Note				

## LL2030.861-EN-T4-500-827-ONOFF-\_\_--\_--

Light distribution	Rated input power	Color temperature	Control	Product colors
<b>[T4]</b> Type IV - 117x64°	[ <b>500</b> ] 25 W	[ <b>827]</b> 2700 K CRI 80	[ONOFF] On/Off	[HM1] Black
[P4] Pedestrian crosswalk distribution - 20x78°	[ <b>350]</b> 18 W	[830] 3000 K CRI 80		[HM2] Dark gray
<b>[T1]</b> Type I - 111x48°	[ <b>700</b> ] 35 W	[ <b>740</b> ] 4000 K CRI 70		[HM3] Anthracite gray
<b>[T2]</b> Type II - 133x48°		[840] 4000 K CRI 80		[HM4] Light gray
<b>[T2]</b> Type II - 149x54°				[HM5] White
<b>[T3]</b> Type III - 143x63°				[HM6] Bronze
<b>[T5]</b> Type V - 117°				[CC] Custom color (Please specify RAL code)
Height	Extras			
[H3]	Consult the factory			
10' [H4]	[UNI] 120-277V 50/60Hz			
13.1' [HC]	Luminaire body options			
	[DPC] Double powder coating			