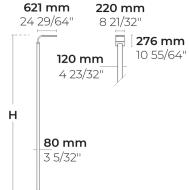
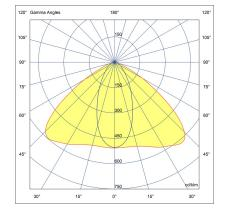
TILA S AFX 1 Module

LL2030.861-EN-T1-350-830-ONOFF









Type I

Configuration

Light distribution [T1] 111x48° Delivered lumens flux 2115 lm Rated input power 18 W **Color temperature** 3000 K CRI 80 Luminaire efficacy 117 lm/W Lamp 16 LED **Color Deviation** 3 SDCM B1-U0-G0 **BUG** rating Lifetime L90 (hour) >102,000 Lifetime L80 (hour) >102,000

Options

Gasket

Technical information

Mounting Direct pole or side bracket mountable. Tenon:

Ø2 1/4" x 4"

Housing Corrosion resistant, marine grade aluminum

housing

Finishing Chromate conversion pretreatment followed by

electrostatic powder coating

Fasteners Stainless steel (AISI 304 / EN 1.4301 grade)

Liquid silicone

Lens / Reflector PMMA lens with high optical efficiency Glass / Diffusor

Tempered safety glass **IK08**

Impact protection

Ingress protection IP66

Input voltage 220-240V 50/60Hz Class I

Insulation class

Weight 19.42 kg (3 m), 22.66 kg (4 m)

LED module High power LEDs on metal-core PCB

Driver Internal LED driver **Driver surge** 10/6 kV

protection

Power factor > 0.95

Through wiring Single power cord entry

Operating -40...50°C

temperature

20" of outdoor use rated flexible power cord Power cord

Packing box 40*35*7 cm

dimensions

Poles are supplied with flange plate. Flange Pole detail

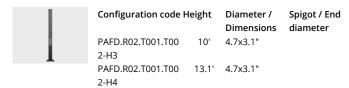
cover and anchorage can be ordered separately.

Embedded base is optional

Notes QUICK SHIP: Some variants will be delivered

faster. Please consult the factory.

Product specific poles with base plate



| Project na | roject name | | | | | Quantity | |
|------------|-------------|--|------|--|--|----------|--|
| Date | | | Note | | | | |

LL2030.861-EN-T1-350-830-ONOFF-__--_--

| Light distribution | Rated input power | Color temperature | Control | Product colors |
|--------------------------------------------------------|-----------------------------|---------------------------------|-------------------|----------------------------------------|
| [T1] Type I - 111x48° | [350] 18 W | [830] 3000 K CRI 80 | [ONOFF] On/Off | [HM1] Black |
| [P4] Pedestrian crosswalk distribution - 20x78° | [500] 25 W | [827] 2700 K CRI 80 | | [HM2] Dark gray |
| [T2] Type II - 133x48° | [700] 35 W | [740] 4000 K CRI 70 | | [HM3] Anthracite gray |
| [T2] Type II - 149x54° | | [840] 4000 K CRI 80 | | [HM4] Light gray |
| [T3] Type III - 143x63° | | | | [HM5] White |
| [T4] Type IV - 117x64° | | | | [HM6] Bronze |
| [T5] Type V - 117° | | | | Custom color (Please specify RAL code) |
| Height | Extras | | | |
| [H3] | Consult the factory | | | |
| 10' [H4] | [UNI] 120-277V 50/60Hz | | | |
| 13.1' [HC] | Luminaire body options | | | |
| | [DPC] Double powder coating | | | |