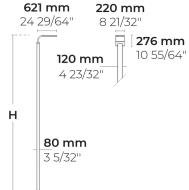
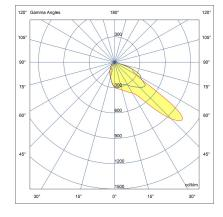
TILA S AFX 1 Module

LL2030.861-EN-P4-700-740-ONOFF









Pedestrian crosswalk distribution

Configuration

Light distribution [P4] 20x78° Delivered lumens flux 4480 lm Rated input power 35 W **Color temperature** 4000 K CRI 70 **Luminaire efficacy** 128 lm/W Lamp 16 LED **Color Deviation** 4 SDCM B1-U0-G1 **BUG** rating Lifetime L90 (hour) >102,000 Lifetime L80 (hour) >102,000

Options

Technical information

| Mounting | Direct pole or side bracket mountable. Tenon: |
|----------|---|
|----------|---|

Ø2 1/4" x 4"

Housing Corrosion resistant, marine grade aluminum

housing

-40...50°C

Finishing Chromate conversion pretreatment followed by

electrostatic powder coating

Fasteners Stainless steel (AISI 304 / EN 1.4301 grade)

Liquid silicone Gasket Lens / Reflector PMMA lens with high optical efficiency

Glass / Diffusor Tempered safety glass

Impact protection **IK08** IP66

Ingress protection Input voltage 220-240V 50/60Hz

Insulation class Class I

Weight 19.42 kg (3 m), 22.66 kg (4 m)

LED module High power LEDs on metal-core PCB Driver

Internal LED driver

Driver surge 10/6 kV protection

Power factor > 0.95

Through wiring Single power cord entry

Operating temperature

20" of outdoor use rated flexible power cord Power cord

Packing box 40*35*7 cm

dimensions

Poles are supplied with flange plate. Flange Pole detail

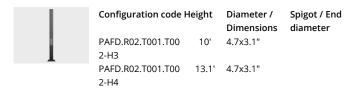
cover and anchorage can be ordered separately.

Embedded base is optional

Notes QUICK SHIP: Some variants will be delivered

faster. Please consult the factory.

Product specific poles with base plate



| Project na | me | | Туре | Quantity | |
|------------|----|------|------|----------|--|
| Date | | Note | | | |

LL2030.861-EN-P4-700-740-ONOFF-__--_--

| Light distribution | Rated input power | Color temperature | Control | Product colors |
|---|--|---|-------------------|--|
| [P4] Pedestrian crosswalk distribution - 20x78° | [700] 35 W | [740] 4000 K CRI 70 | [ONOFF] On/Off | [HM1] Black |
| [T1] Type I - 111x48° | [350] 18 W [500] | [827] 2700 K CRI 80 [830] | | [HM2] Dark gray |
| [T2] Type II - 133x48° | 25 W | 3000 K CRI 80 [840] 4000 K CRI 80 | | [HM3] Anthracite gray |
| [T2] Type II - 149x54° | | | | [HM4] Light gray |
| [T3] Type III - 143x63° | | | | [HM5] White |
| [T4] Type IV - 117x64° | | | | [HM6] Bronze |
| [T5] Type V - 117° | | | | Custom color (Please specify RAL code) |
| Height | Extras | | | |
| [H3] 10' [H4] 13.1' [HC] | Consult the factory | 7 | | |
| | [UNI] 120-277V 50/60Hz | | | |
| | Luminaire body options | | | |
| | [DPC] Double powder coating | | | |