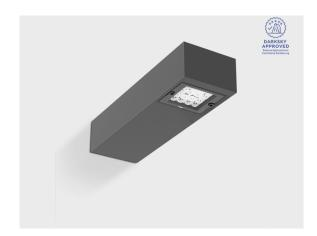
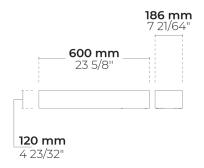
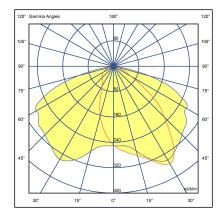
DOMINO W AFX 1 Module

heper t

LW7031.861-EN-T3-350-740









[T3] Type III

Configuration

Light distribution [T3] 143x63° Delivered lumens flux 2155 lm Rated input power 18 W **Color temperature** 4000 K CRI 70 **Luminaire efficacy** 119 lm/W Lamp 16 LED **Color Deviation** 4 SDCM B1-U0-G1 **BUG** rating Lifetime L90 (hour) >102,000 Lifetime L80 (hour) >102,000

Options

Technical information

MountingSurface or wall mountableHousingCorrosion resistant, marine grade aluminum
housingFinishingChromate conversion pretreatment followed by
electrostatic powder coatingFastenersStainless steel (AISI 304 / EN 1.4301 grade)

Gasket Liquid silicone
Lens / Reflector PMMA lens with high optical efficiency
Glass / Diffusor Tempered safety glass
Impact protection IK08
Ingress protection IP66
Input voltage 220-240V 50/60Hz

Insulation classClass IWeight5.0 kgLED moduleHigh power LEDs on metal-core PCBDriverInternal LED driver

Driver surge 10/6 kV

protection

Power factor> 0.95Through wiringSingle power cord entryOperating-40...50°C

Power cord 8" of flexible power cord

Packing box dimensions

temperature

20*16*77 cm

Project name				Туре	Quantity	
Date		Note				

LW7031.861-EN-T3-350-740-__--_--

Light distribution	Rated input power	Color temperature	Control	Product colors
[T3] Type III - 143x63°	[350] 18 W	[740] 4000 K CRI 70	[ONOFF] On/Off	[HM1] Black
[P4] Pedestrian crosswalk	[500] 25 W	[827] 2700 K CRI 80	[DALI] DALI	[HM2] Dark gray
distribution - 20x78° [T1] Type I - 111x48°	[700] 35 W	[830] 3000 K CRI 80	[AUTO] AutoDIM [STEP] StepDIM	[HM3] Anthracite gray
[T2] Type II - 133x48°		[840] 4000 K CRI 80		[HM4] Light gray
[T2] Type II - 149x54°				[HM5] White
[T4] Type IV - 117x64°				[HM6] Bronze
[T5] Type V - 117°				[CC] Custom color (Please specify RAL code)

Ext	ras
-----	-----

Light output

[BS]

Backlight Shield

Consult the factory

[UNI]

120-277V 50/60Hz

Luminaire body options

[DPC]

Double powder coating